

Member Portal

SIGN UP TODAY FOR

- Monitor your water usage from the comfort of your home or from the palm of your hand.
- Set up usage alerts to be notified about your usage or consumption habits.

To get Started:

- 1. Visit online at:

 my-hnws.sensus-analytics.com
- 2. Select the link to set up new account
- 3. Create your account using:
 Your Name
 Account Number
 Web ID
 (as it appears on your bill)

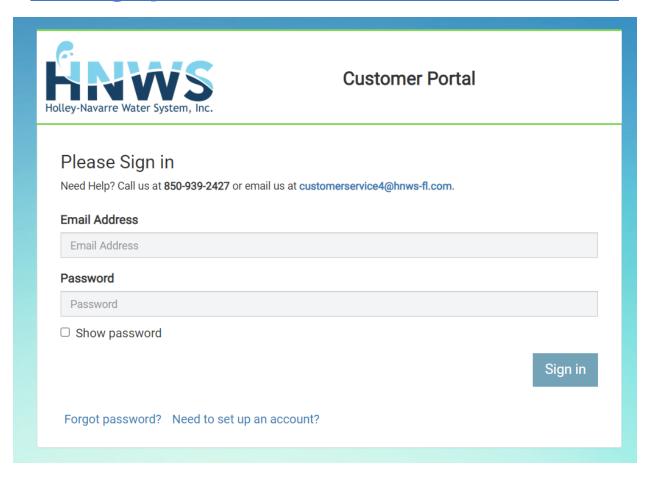
Conserving water is not only good for the enviroment, it's good for your wallet. One simple way to save is to know how much you are using. What's the easiest way to know? By signing up for a **FREE** account on the Sensus **Analytics Member** Portal, a personalized website where you can monitor your water usage, set up and receive alerts in near real time.

The Member Portal allows you to set alerts for monthly, daily, & multi-day consumption by setting a threshold for those alerts depending on your average usage. When the usage goes above the threshold limit set by you, the customer, you will be alerted by email, allowing for timely repairs & can help you save water, money, and headaches.

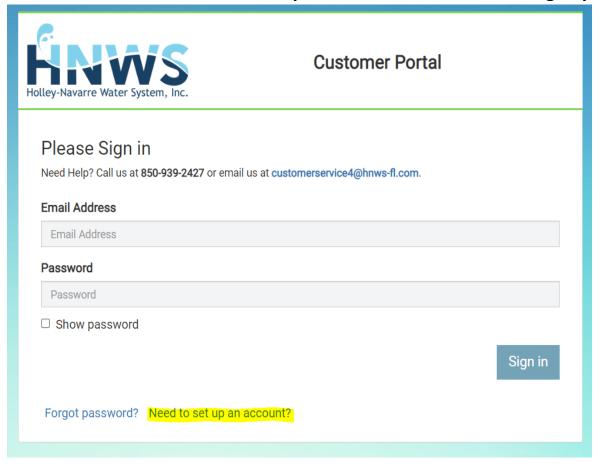
If you need help setting up your account please call or email us.



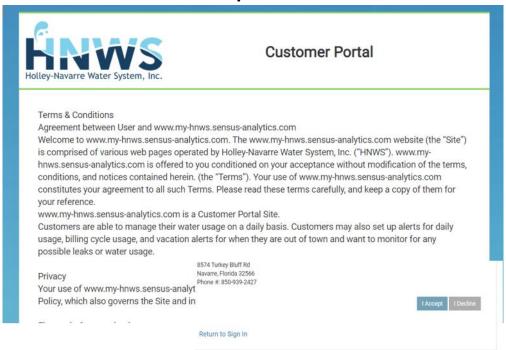
Setting up Your New Member Portal Account

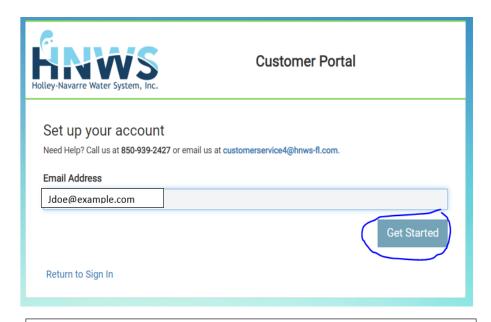


• Click the "Need to set up an account?" link on the log in page

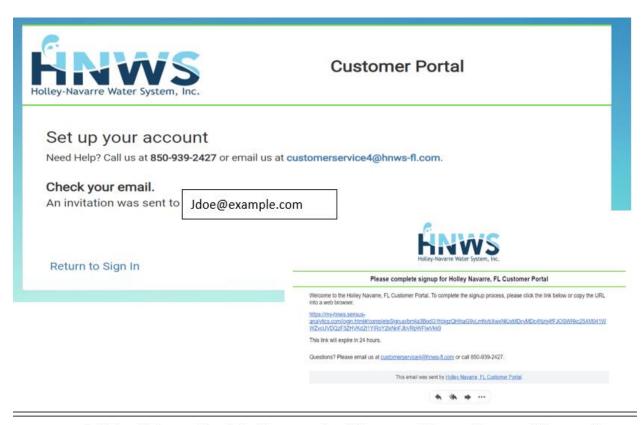


• Read and accept the Terms & Conditions





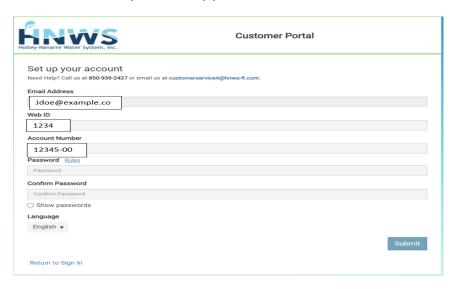
 Enter in the User e-mail address and click on Get Started

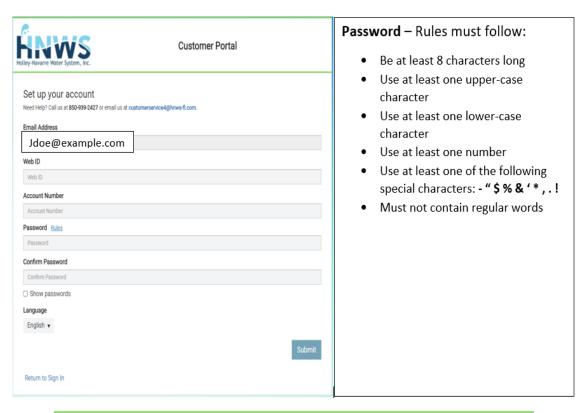


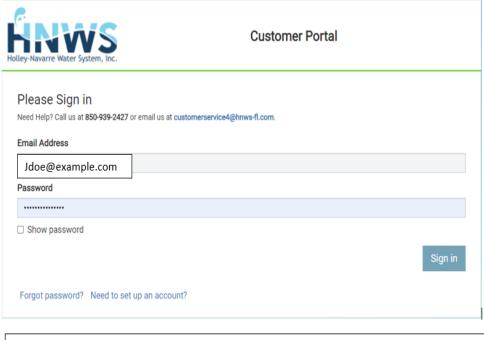
- A link will be sent out to the e-mail address used to continue setting up the account.
- Process must be completed within 24 hours, or the link will expire. If expired, a
 new one will be generated when the user continues the registration process.

Tip: Check your Junk or Spam folders for e-mail from donotreply@sensus-analytics.com

- WebID #: Input the WebID number as shown on the customer bill.
- Account Number: Input the account number exactly how it appears on the bill.







 Once you are registered, return to the log-in page, and sign in for the first time.

- Once you are logged in, go to the menu on the left side of the screen and select "Settings"
- On the menu drop down select "Usage Alerts"
- Under "Billing Cycle Usage Alert" Check the box labeled "Enabled" & then type in the amount of usage you would like to be alerted at. (Based upon what you average monthly)
- Do the same step as above for the "Daily Usage Alert" (based on what you average daily)

- If you want the "Multi-Day" Alert do the same steps as above
- If you need assistance, please call 850-939-2427 or email: customerservice4@hnws-fl.com

